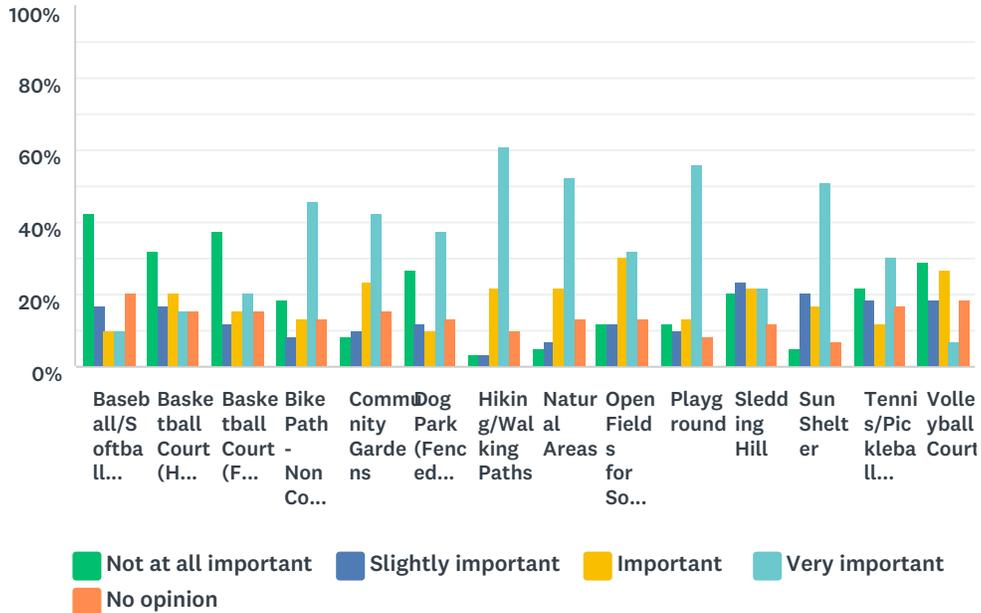


Q1 Please select and rank the type of playground amenities you feel are important to be installed at Camar Park and should be included in the park master plan. NOTE: a similar facilities question follows for North Star Park expansion. PLEASE SELECT A BOX FOR ONLY ONE COLUMN FOR EACH PARK AMENITY.

Answered: 59 Skipped: 0



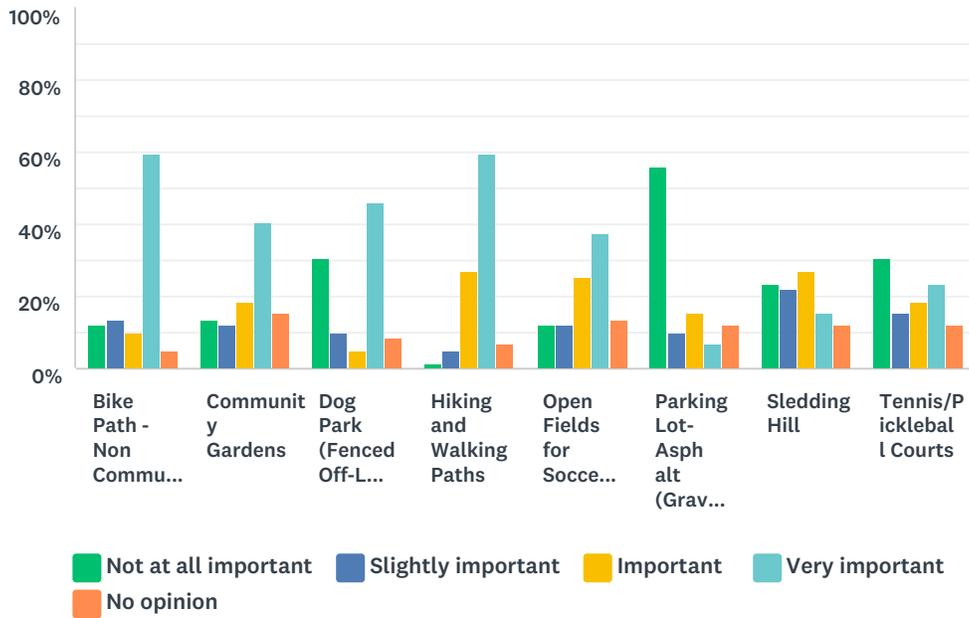
	NOT AT ALL IMPORTANT	SLIGHTLY IMPORTANT	IMPORTANT	VERY IMPORTANT	NO OPINION	TOTAL
Baseball/Softball Backstop	42.37% 25	16.95% 10	10.17% 6	10.17% 6	20.34% 12	59
Basketball Court (Half Court)	32.20% 19	16.95% 10	20.34% 12	15.25% 9	15.25% 9	59
Basketball Court (Full Court)	37.29% 22	11.86% 7	15.25% 9	20.34% 12	15.25% 9	59
Bike Path - Non Commuter (Mountain Biking, Cyclocross, Etc.)	18.64% 11	8.47% 5	13.56% 8	45.76% 27	13.56% 8	59
Community Gardens	8.47% 5	10.17% 6	23.73% 14	42.37% 25	15.25% 9	59
Dog Park (Fenced Off-Leash)	27.12% 16	11.86% 7	10.17% 6	37.29% 22	13.56% 8	59
Hiking/Walking Paths	3.39% 2	3.39% 2	22.03% 13	61.02% 36	10.17% 6	59
Natural Areas	5.08% 3	6.78% 4	22.03% 13	52.54% 31	13.56% 8	59
Open Fields for Soccer, Frisbee, Football, Catch, etc.	11.86% 7	11.86% 7	30.51% 18	32.20% 19	13.56% 8	59
Playground	11.86% 7	10.17% 6	13.56% 8	55.93% 33	8.47% 5	59

Paper Copies of CAMAR AND NORTH STAR PARK EXPANSION MASTER PLAN SURVEY

Sledding Hill	20.34% 12	23.73% 14	22.03% 13	22.03% 13	11.86% 7	59
Sun Shelter	5.08% 3	20.34% 12	16.95% 10	50.85% 30	6.78% 4	59
Tennis/Pickleball Courts	22.03% 13	18.64% 11	11.86% 7	30.51% 18	16.95% 10	59
Volleyball Court	28.81% 17	18.64% 11	27.12% 16	6.78% 4	18.64% 11	59

Q2 Please select and rank the type of playground amenities you feel are important to be installed at North Star Park and should be included in the park master plan amendment. NOTE: items already constructed at the park are not included in the list below. PLEASE SELECT A BOX FOR ONLY ONE COLUMN FOR EACH PARK AMENITY.

Answered: 59 Skipped: 0



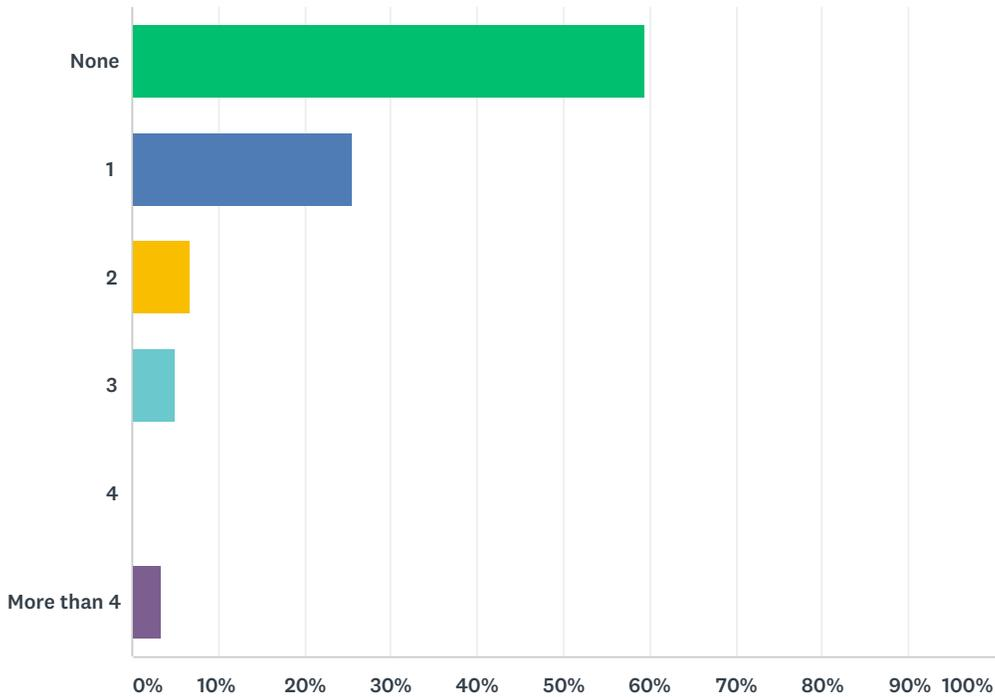
	NOT AT ALL IMPORTANT	SLIGHTLY IMPORTANT	IMPORTANT	VERY IMPORTANT	NO OPINION	TOTAL
Bike Path - Non Commuter (Mountain Biking, Cyclocross, Etc.)	11.86% 7	13.56% 8	10.17% 6	59.32% 35	5.08% 3	59
Community Gardens	13.56% 8	11.86% 7	18.64% 11	40.68% 24	15.25% 9	59
Dog Park (Fenced Off-Leash)	30.51% 18	10.17% 6	5.08% 3	45.76% 27	8.47% 5	59
Hiking and Walking Paths	1.69% 1	5.08% 3	27.12% 16	59.32% 35	6.78% 4	59
Open Fields for Soccer, Frisbee, Football, Catch, etc.	11.86% 7	11.86% 7	25.42% 15	37.29% 22	13.56% 8	59
Parking Lot-Asphalt (Gravel parking lots are not allowed by City ordinance)	55.93% 33	10.17% 6	15.25% 9	6.78% 4	11.86% 7	59

Paper Copies of CAMAR AND NORTH STAR PARK EXPANSION MASTER PLAN SURVEY

Sledding Hill	23.73% 14	22.03% 13	27.12% 16	15.25% 9	11.86% 7	59
Tennis/Pickleball Courts	30.51% 18	15.25% 9	18.64% 11	23.73% 14	11.86% 7	59

Q3 How many children are you parent or guardian for and live in your HOUSEHOLD (aged 17 or younger only)?

Answered: 59 Skipped: 0



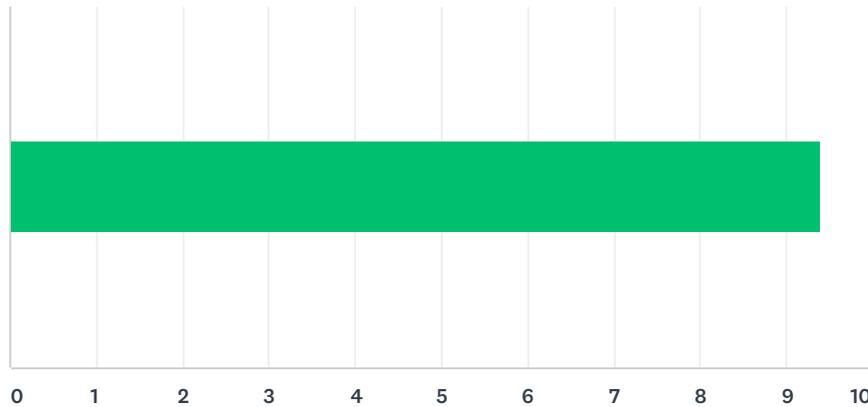
ANSWER CHOICES	RESPONSES	Count
None	59.32%	35
1	25.42%	15
2	6.78%	4
3	5.08%	3
4	0.00%	0
More than 4	3.39%	2
TOTAL		59

Q4 Please share any additional comments or concerns regarding either North Star Park expansion or Camar Park master plan development.

Answered: 35 Skipped: 24

Q5 How important are parks and open spaces to your quality of life?

Answered: 57 Skipped: 2

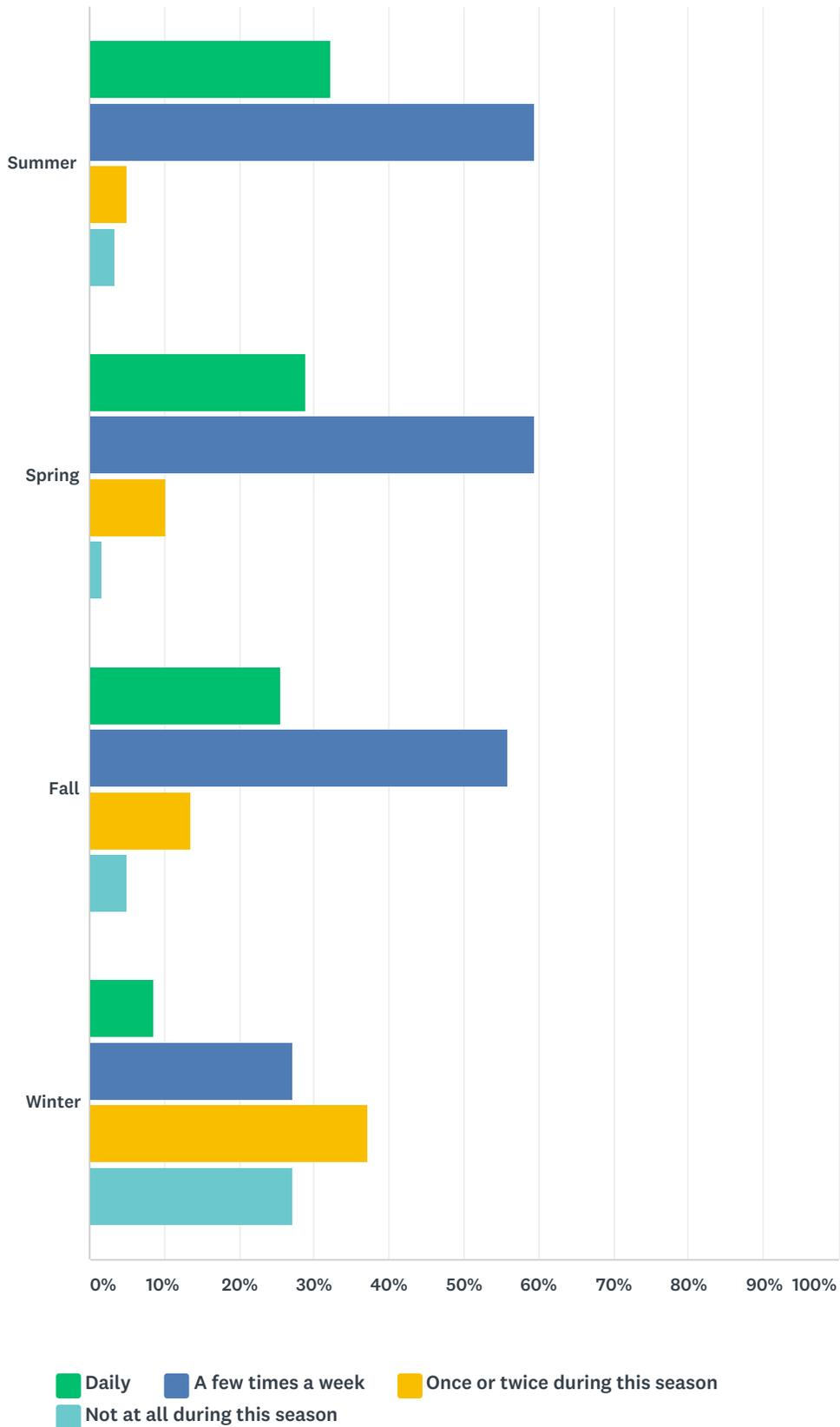


ANSWER CHOICES	AVERAGE NUMBER	TOTAL NUMBER	RESPONSES
	9	536	57
Total Respondents: 57			

Q6 How often do you visit North Star Park and/or anticipate visiting Camar Park in the below seasons? PLEASE CHECK A BOX FOR EACH SEASON.

Answered: 59 Skipped: 0

Paper Copies of CAMAR AND NORTH STAR PARK EXPANSION MASTER PLAN SURVEY



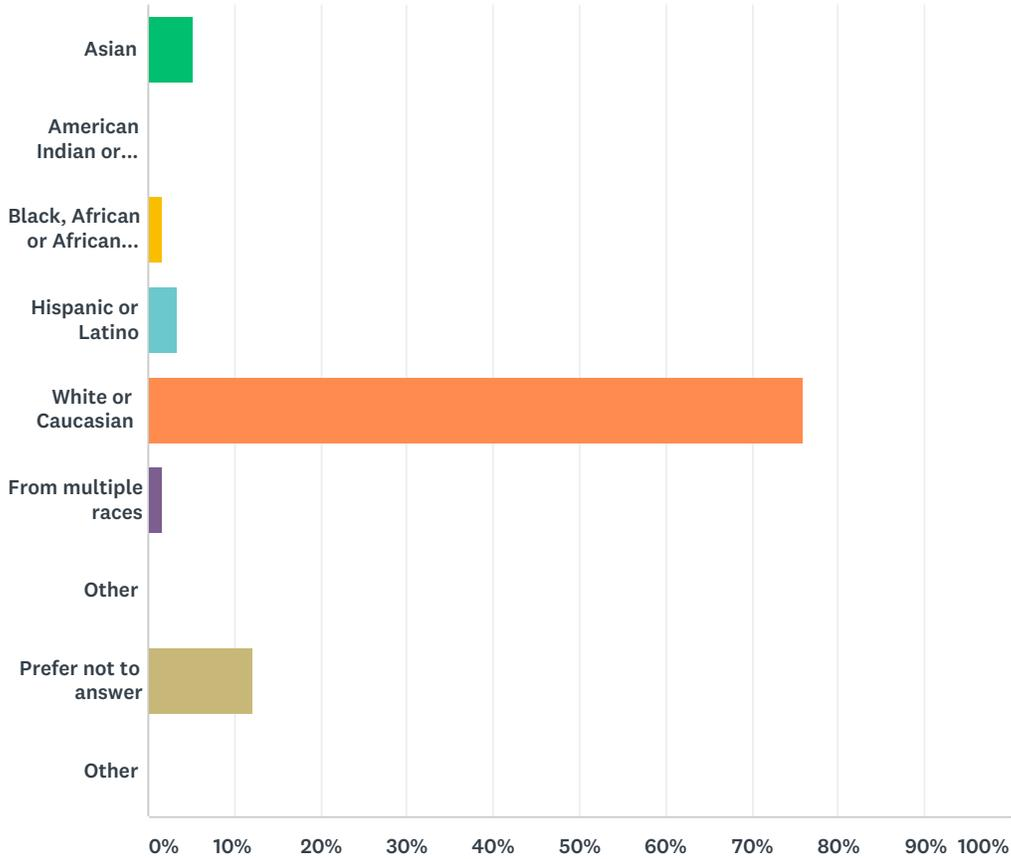
	DAILY	A FEW TIMES A WEEK	ONCE OR TWICE DURING THIS SEASON	NOT AT ALL DURING THIS SEASON	TOTAL
Summer	32.20% 19	59.32% 35	5.08% 3	3.39% 2	59

Paper Copies of CAMAR AND NORTH STAR PARK EXPANSION MASTER PLAN SURVEY

Spring	28.81% 17	59.32% 35	10.17% 6	1.69% 1	59
Fall	25.42% 15	55.93% 33	13.56% 8	5.08% 3	59
Winter	8.47% 5	27.12% 16	37.29% 22	27.12% 16	59

Q7 OPTIONAL: How do you identify your race?

Answered: 58 Skipped: 1



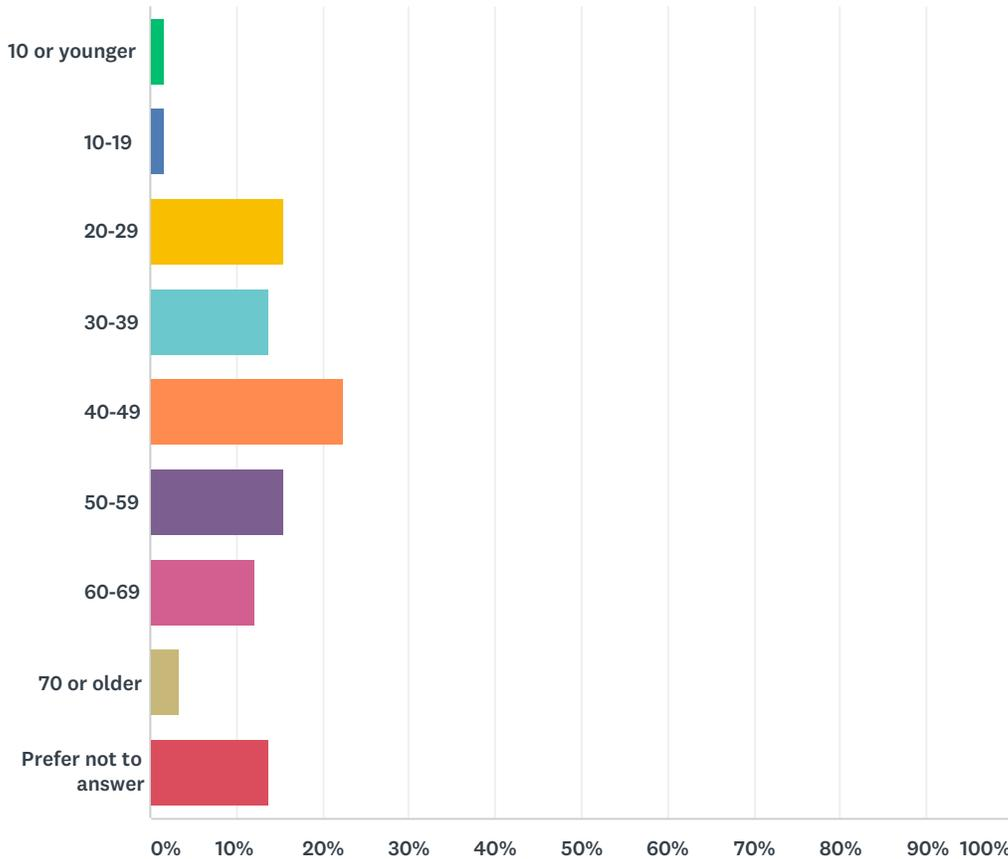
ANSWER CHOICES	RESPONSES	Count
Asian	5.17%	3
American Indian or Alaskan Native	0.00%	0
Black, African or African American	1.72%	1
Hispanic or Latino	3.45%	2
White or Caucasian	75.86%	44
From multiple races	1.72%	1
Other	0.00%	0
Prefer not to answer	12.07%	7
Other	0.00%	0

Q8 OPTIONAL: What is your street address? (Example: 210 Martin Luther King Jr. Blvd)Note: Addresses will not be shared publicly nor will they be used for any other purposes than to identify preferences for North Star Park expansion and Camar Park amenities.

Answered: 41 Skipped: 18

Q9 OPTIONAL: What is your age?

Answered: 58 Skipped: 1



ANSWER CHOICES	RESPONSES	
10 or younger	1.72%	1
10-19	1.72%	1
20-29	15.52%	9
30-39	13.79%	8
40-49	22.41%	13
50-59	15.52%	9

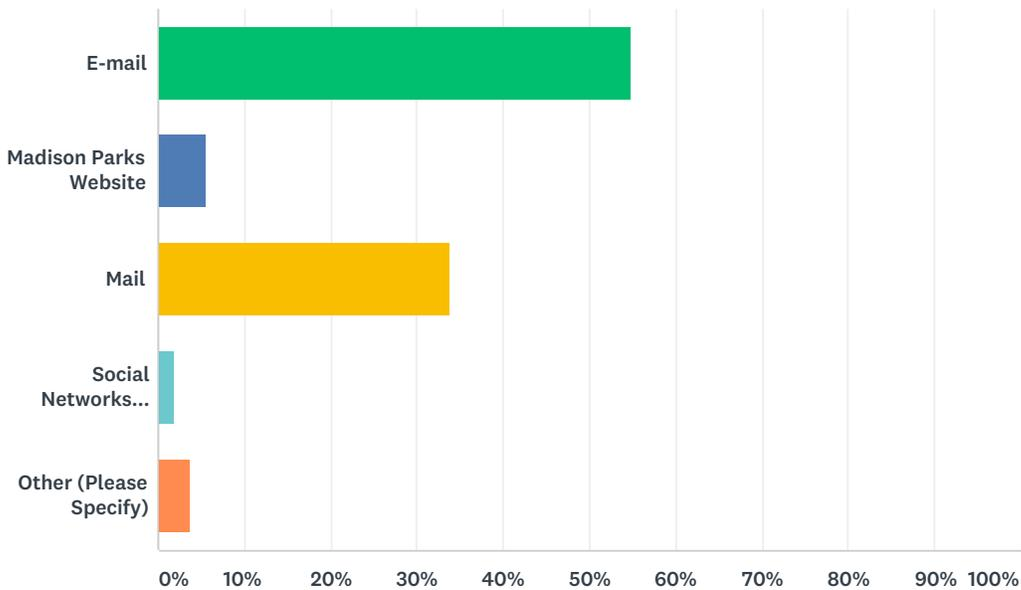
60-69	12.07%	7
70 or older	3.45%	2
Prefer not to answer	13.79%	8
TOTAL		58

Q10 OPTIONAL: At what email address would you like to be contacted for updates on the North Star Park expansion and Camar Park Master Planning process?

Answered: 33 Skipped: 26

Q11 OPTIONAL: How would you most like to receive additional information regarding this project?

Answered: 53 Skipped: 6



ANSWER CHOICES	RESPONSES	
E-mail	54.72%	29
Madison Parks Website	5.66%	3
Mail	33.96%	18
Social Networks (Facebook, Twitter)	1.89%	1
Other (Please Specify)	3.77%	2
TOTAL		53