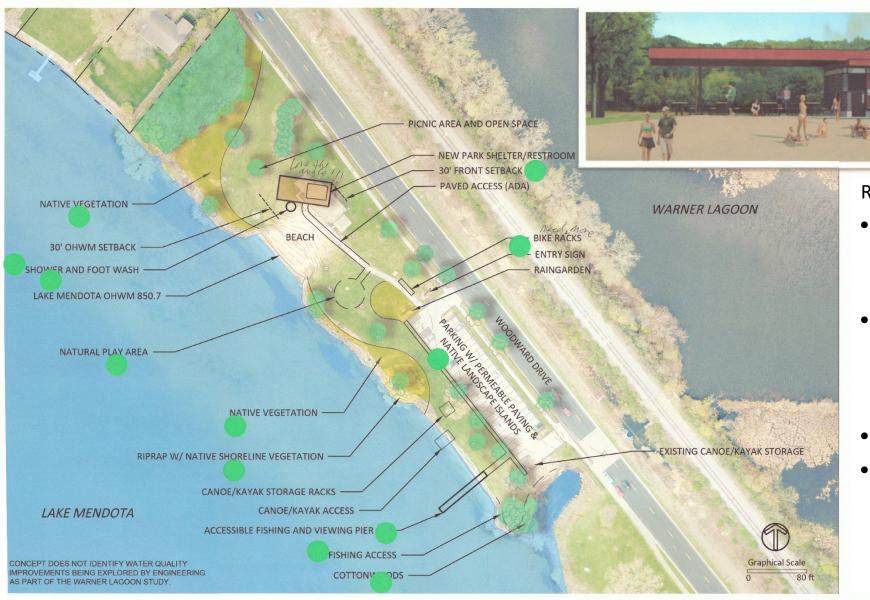
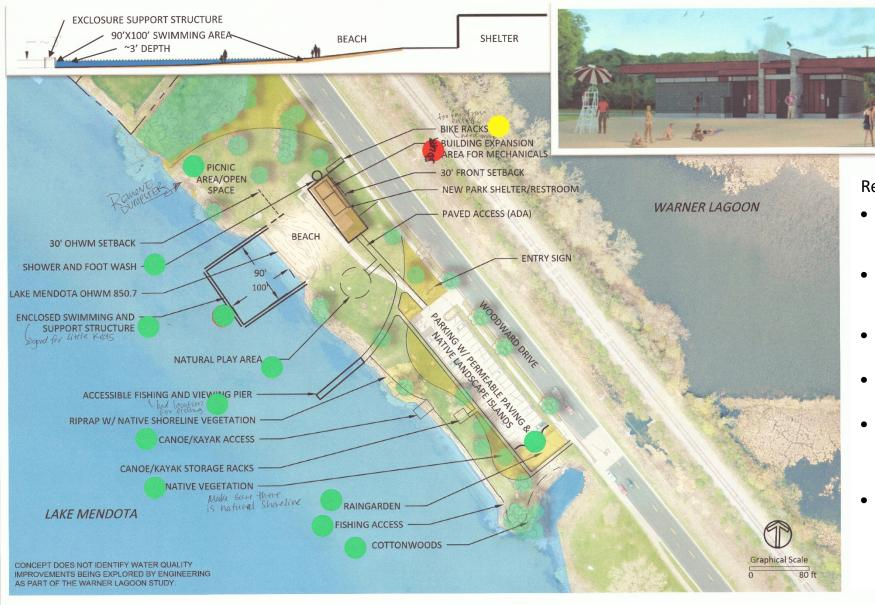
## TABLE 1 DESIGN EXERCISE – CONCEPT A



# Like = Don't like = Mixed feelings =

- Liked the angle of the shelter in Concept A, but concerned about getting enough shade.
- Sparked general conversation of folks who like concept A but want it mirrored for better shade.
- More bike racks.
- Liked the native vegetation natural play area, canoe/kayak storage racks, fishing access, shower and foot wash, and new building.

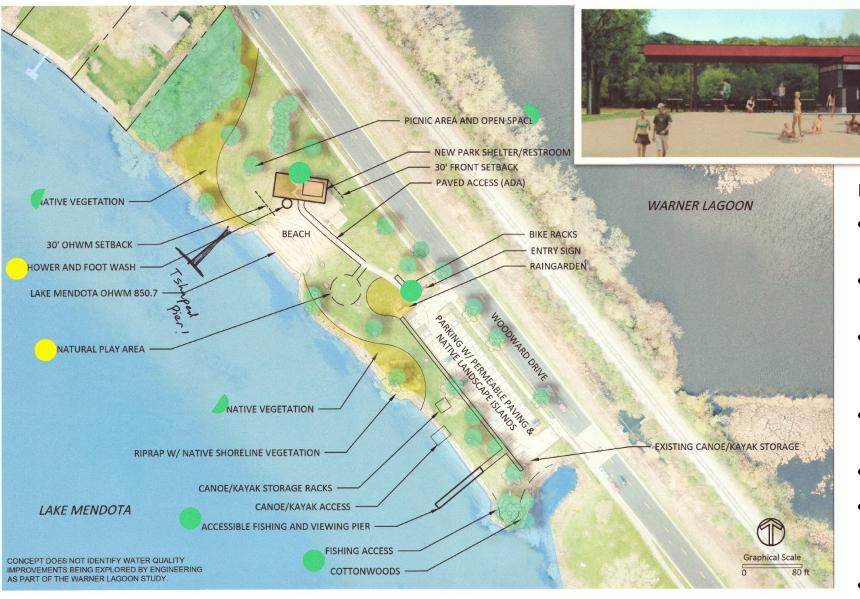
## TABLE 1 DESIGN EXERCISE – CONCEPT B



Like = Don't like = Mixed feelings =

- Would like the dumpster removed so it's not so visible along the shoreline
- The bike racks are too far from the entrance and would like more bike racks.
- Would like solar at the park shelter.
- The pier is in a bad spot for fishing.
- Would like a natural shoreline. The pier is in a bad location for the fisherman.
- Mixed feelings on the enclosed swimming area and support structure but recognize that it is good for little kids.

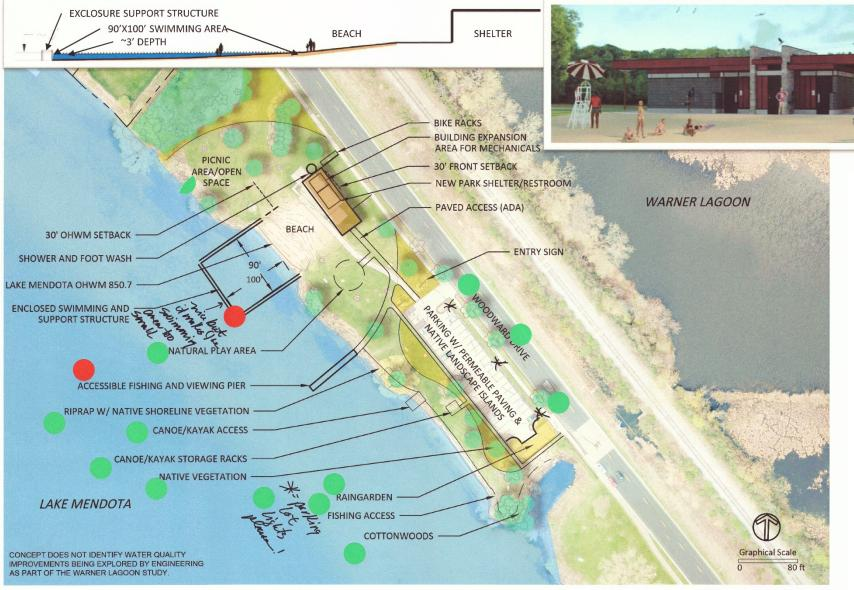
## TABLE 2 DESIGN EXERCISE — CONCEPT A



Like = Don't like = Mixed feelings =

- Want a separate T-shaped swimming pier for fishing and one for boating.
- Like angled shelter but would like to see it mirrored.
- Would like to preserve views along shorelines. If native plants are installed along shoreline they should be shorter.
- Would like to increase lighting in parking lot.
- Liked option A better.
- Foot wash should be on concrete away from sand and away from people sitting at shelter.
- Play area should be closer to shelter.

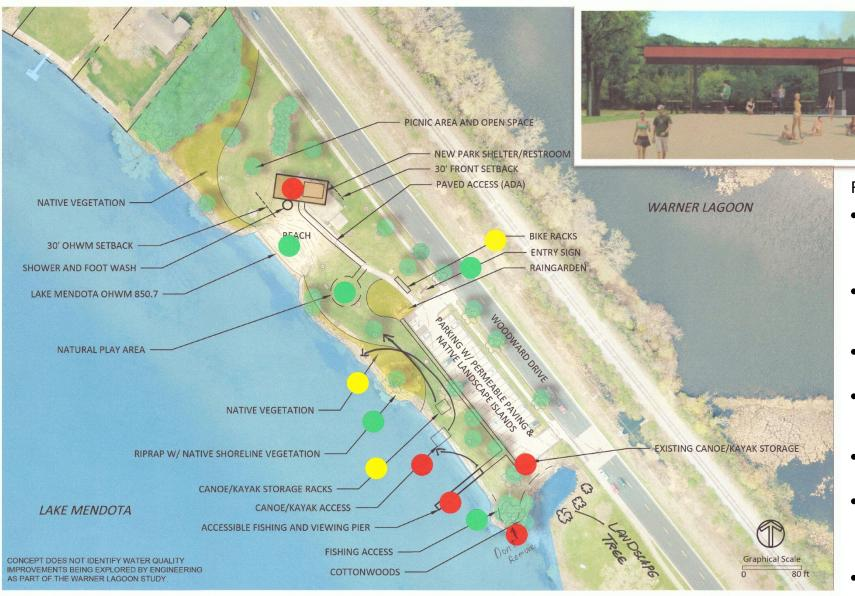
## TABLE 2 DESIGN EXERCISE — CONCEPT B



Like = Don't like = Mixed feelings =

- Might like the enclosure swimming area but feels that it makes the area too small.
- Would like lights in the parking area.
- Want play area where people in shelter can see.
- Like direct access to water with natural lawn and natural shoreline along parking edge so long as kids can walk to the shore from the parking area.
- Also okay with short native vegetation along parts of the shoreline.

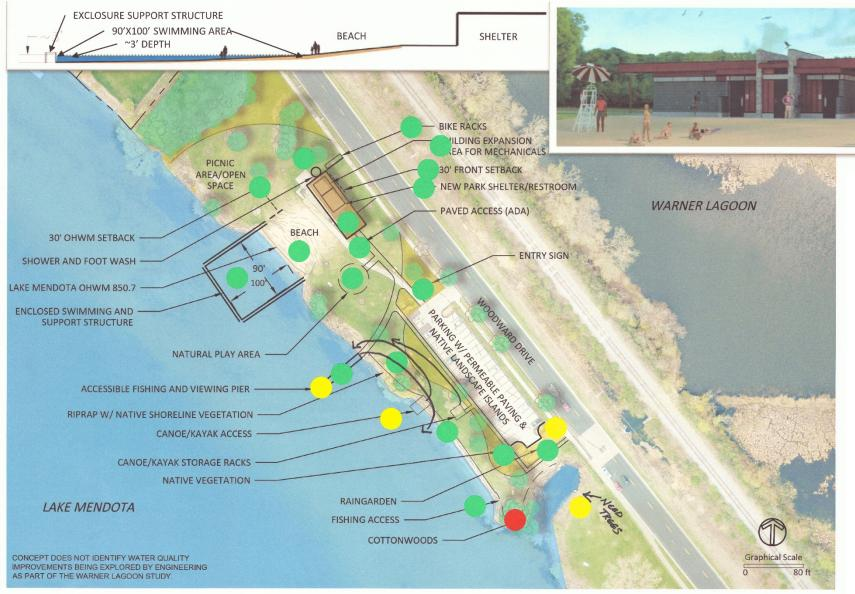
## TABLE 3 DESIGN EXERCISE — CONCEPT A



Like = Don't like = Mixed feelings =

- The location of the fishing pier should be where the canoe/kayak access is located and the canoe/kayak acces should be moved closer to the beach area.
- Fishing access is important. The area along the shoreline at the parking lot, to the lagoon is very popular for fishing.
- Would like non cottonwood trees planted on the south side of the lagoon outlet.
- When a tree was removed which allowed sunlight to the lagoon outlet area the fishing conditions changed.
- Bike rack too close to parking lot, move it closer to the shelter.
- Like shower, don't like the position of the shelter because it doesn't shade folks from noon to 7 pm which is when it's most used. Want overhand facing east for shade.
- Bridge over lagoon inlet not needed.
- Liked a little of option A and option B.

## TABLE 3 DESIGN EXERCISE — CONCEPT B



## Report out Comments:

Switch the locations of the fishing pier and canoe/kayak access.

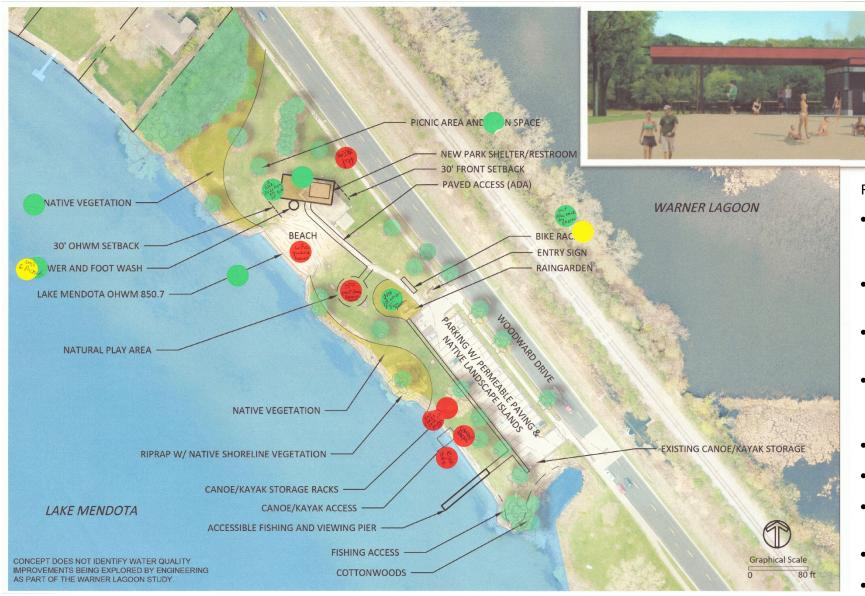
Like =

Don't like =

Mixed feelings =

- The swimmers keep the fish away, so that area isn't good for fishing.
- Need trees along south side of lagoon pipe.
- Liked a little of option A and option B.

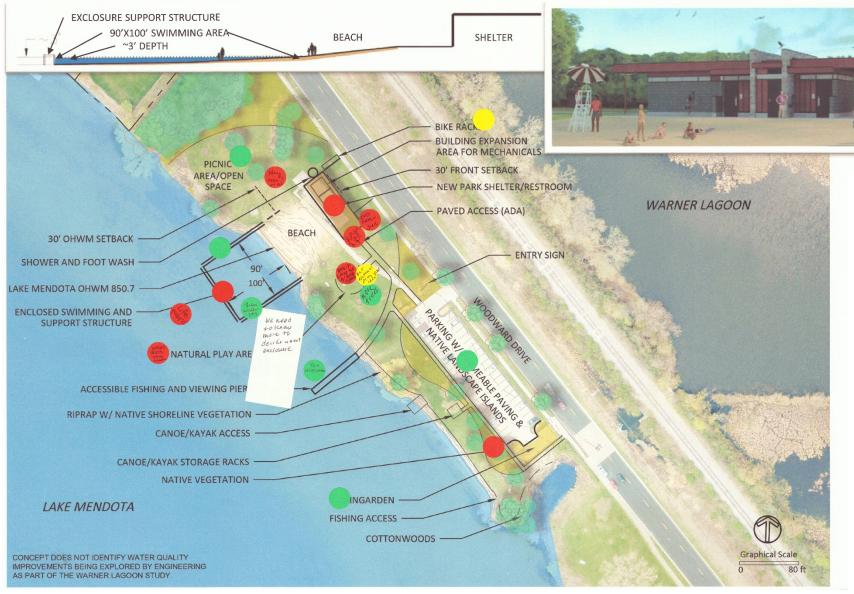
## TABLE 4 DESIGN EXERCISE – CONCEPT A



Like = Don't like = Mixed feelings =

- Preferred park shelter in this concept to be mirrored. Want the overhang seating area closer to the beach and play area.
- Would like shower and footwash to be next to pavement along path as opposed to near sand.
- Would like sidewalk connection from Woodward to shelter.
- Would like cut out for bike path and connection to bike racks so that bikers don't have to go through parking lot.
- Bike racks should be near shelter.
- Question on natural play area.
- Place the canoe racks closer to the road or in parking lot so they are not an eyesore along the shoreline.
- Want more canoe and kayak racks closer to road.
- Questions on cost of enclosed swimming area vs. cleaning lake/beach more often.

## TABLE 4 DESIGN EXERCISE – CONCEPT B



Like = Don't like = Mixed feelings =

- Want play area next to shelter on western side, and to keep the area where it currently is located open for greenspace.
- People in shelter should have visibility to play area.
- Questions on how enclosed swimming area would work and if it would impact lifeguard. Interested in clean water, but swimming enclosure might not be the answer.
- Would like to have diving platform.