### Comparison Schedule

### Executive Budget

	2021 Adopted				2022 Executive			
	GO Borrowing	Other	Total	Request	GO Borrowing	Other	Total	
Agency								
CDA Redevelopment	-	600,000	600,000	10,500,000	6,700,000	3,800,000	10,500,000	
Community Development Division	7,695,000	4,092,000	11,787,000	16,246,000	10,104,000	12,642,000	22,746,000	
Economic Development Division	12,540,000	620,000	13,160,000	14,255,000	11,965,000	2,290,000	14,255,000	
Engineering - Bicycle and Pedestrian	4,058,000	2,085,000	6,143,000	10,932,000	5,415,000	4,817,000	10,232,000	
Engineering - Facilities Management	5,241,100	181,000	5,422,100	6,199,746	6,159,746	40,000	6,199,746	
Engineering - Major Streets	30,288,000	16,879,000	47,167,000	64,265,000	40,372,000	25,166,000	65,538,000	
Engineering - Other Projects	172,000	1,826,000	1,998,000	2,236,000	227,000	2,009,000	2,236,000	
Finance	-	370,000	370,000	370,000	370,000	-	370,000	
Fire Department	1,347,000	-	1,347,000	4,757,000	4,757,000	-	4,757,000	
Fleet Service	12,255,000	-	12,255,000	13,505,000	12,355,000	-	12,355,000	
Henry Vilas Zoo	-	75,000	75,000	75,000	-	75,000	75,000	
Information Technology	4,480,000	-	4,480,000	5,770,000	5,770,000	100,000	5,870,000	
Library	777,500	720,000	1,497,500	1,990,000	1,250,000	740,000	1,990,000	
Mayor's Office	-	-	-	672,000	672,000	496,595	1,168,595	
Metro Transit	20,856,000	-	20,856,000	20,646,500	2,124,000	13,522,500	15,646,500	
Monona Terrace	230,000	167,500	397,500	1,400,000	1,400,000	-	1,400,000	
Parking Utility	-	203,000	203,000	54,000	-	54,000	54,000	
Parks Division	6,512,300	2,770,000	9,282,300	7,400,000	4,760,000	2,640,000	7,400,000	
Planning Division	-	150,000	150,000	150,000	150,000	-	150,000	
Police Department	407,125	-	407,125	271,125	271,125	-	271,125	
Public Health	-	-	-	-	-	-	-	
Sewer Utility	-	4,238,000	4,238,000	4,756,000	-	4,442,000	4,442,000	
Stormwater Utility	7,606,850	2,659,150	10,266,000	7,900,000	4,462,500	3,437,500	7,900,000	
Streets Division	2,285,000	165,000	2,450,000	1,115,000	950,000	165,000	1,115,000	
Traffic Engineering	2,175,000	910,000	3,085,000	5,783,026	6,423,026	910,000	7,333,026	
Transportation	2,000,000	140,000	2,140,000	140,533,070	16,139,965	126,513,105	142,653,070	
Water Utility	-	6,640,000	6,640,000	7,971,000	-	8,596,000	8,596,000	
TOTAL	\$ 120,925,875	\$ 45,490,650	\$ 166,416,525	\$ 349,752,467	\$ 142,797,362	\$ 212,455,700	\$ 355,253,062	

## Expense & Funding Schedule

### Executive Budget

2022 CIF	, pA	Expend	liture	Type

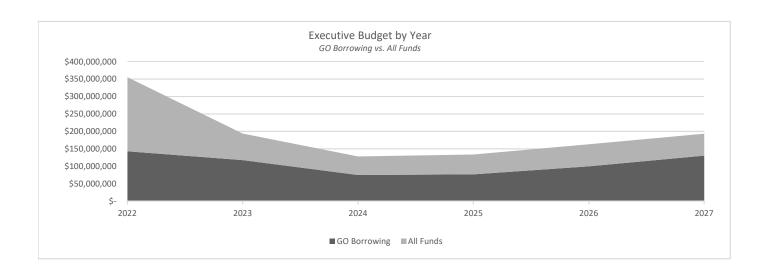
2022 Cir by Experiulture i	ype						
		2022	2023	2024	2025	2026	 2027
Bike Path		2,700,000	2,520,000	3,330,000	1,650,000	1,650,000	1,698,00
Bridge		2,000,000	1,270,000	240,000	227,000	186,000	555,00
Building		35,065,746	52,016,860	12,473,368	7,605,420	12,059,532	50,314,97
Fiber Network		532,000	312,000	335,000	232,000	328,000	325,000
Land		4,850,000	10,300,000	1,600,000	1,300,000	1,500,000	1,300,000
Land Improvements		44,063,569	6,422,000	8,452,000	9,039,500	10,063,000	8,477,000
Library Collection		740,000	740,000	860,000	880,000	900,000	945,000
Loans		19,757,000	10,157,000	10,157,000	10,207,000	10,207,000	10,207,000
Machinery and Equipment		98,515,926	25,327,575	25,296,875	39,172,875	37,942,400	39,375,400
Other		10,985,621	14,326,000	8,266,000	8,222,000	8,267,000	8,192,000
Sanitary Sewer		15,375,000	15,486,000	13,002,000	12,572,000	14,757,000	13,372,00
Software and Licenses		1,652,000	794,000	622,000	646,000	645,000	644,00
Stormwater Network		24,597,000	10,055,000	9,635,000	7,435,000	10,030,000	16,141,00
Street		87,628,200	36,788,000	28,083,000	28,688,000	48,697,000	33,155,000
Streetlighting		1,365,000	2,115,000	615,000	620,000	620,000	630,000
Water Network		5,426,000	4,902,000	5,013,000	5,135,000	5,269,000	7,661,00
Total	\$	355,253,062	\$ 193,531,435	\$ 127,980,243	\$ 133,631,795	\$ 163,120,932	\$ 192,992,370
2022 CIP by Funding Sourc	·e						
2022 Cir by ramanig source		2022	2023	2024	2025	2026	2027
GF GO Borrowing		86,937,862	98,891,135	56,703,743	57,824,795	78,159,932	103,689,876
Non-GF GO Borrowing		55,859,500	18,885,000	18,327,000	18,824,500	21,322,500	26,838,50
County Sources		3,045,000	45,000	45,000	45,000	45,000	45,00
Developer Capital Funding		410,000	410,000	410,000	410,000	410,000	415,00
· · · · · · · · · · · · · · · · · · ·		•	· ·				
Federal Sources		126,703,105	1,677,000	1,135,000	11,695,000	11,695,000	11,695,000
Impact Fees		3,245,000	9,965,000	2,755,000	2,000,000	3,275,000	2,625,000
Loan Repayment		560,000	560,000	560,000	560,000	560,000	560,000
Miscellaneous Revenue		2,000	52,000	2,000	2,000	2,000	2,000
Municipal Capital Participate		7,929,000	445,600	-	-	-	-
Other Govt Pmt For Services		780,000	80,000	80,000	80,000	80,000	80,000
Private Contribution/Donation		368,000	4,978,000	78,000	28,000	1,028,000	28,00
Reserves Applied		14,344,500	10,523,700	12,437,500	10,788,500	13,539,500	13,115,000
Revenue Bonds		15,329,000	23,816,000	16,592,000	13,589,000	15,224,000	14,520,000
Room Tax		-	1,045,000	330,000	705,000	750,000	620,000
Sale Property/Capital Asset		-	-	-	-	-	-
Special Assessment		6,379,000	6,916,000	7,013,000	6,548,000	6,988,000	7,482,000
State Sources		15,334,095	565,000	1,565,000	2,065,000	3,065,000	4,065,00
TIF Proceeds		16,987,000	10,937,000	6,387,000	4,737,000	3,237,000	3,237,000
Trade In Allowance		-	-	-	-	-	-
Transfer From Other Restricted		125,000	430,000	130,000	180,000	170,000	260,000
Transfer In From General Fund		915,000	3,310,000	3,430,000	3,550,000	3,570,000	3,715,000
Total	\$	355,253,062	\$ 193,531,435	\$ 127,980,243	\$ 133,631,795	\$ 163,120,932	\$ 192,992,376
Borrowing Summary							
		2022	2023	2024	2025	2026	2027
Borrowing Schedule							
General Fund G.O. Borrowing		86,937,862	98,891,135	56,703,743	57,824,795	78,159,932	103,689,876
Non-General Fund G.O. Borrowing		55,859,500	18,885,000	18,327,000	18,824,500	21,322,500	26,838,50
Total	\$	142,797,362	\$ 117,776,135	\$ 75,030,743	\$ 76,649,295	\$ 99,482,432	\$ 130,528,370
Annual Debt Service							
General Fund G.O. Borrowing		11,301,922	12,855,848	7,371,487	7,517,223	10,160,791	13,479,684
Non-General Fund G.O. Borrowing		7,261,735	2,455,050	2,382,510	2,447,185	2,771,925	3,489,00
2000.000.000.000		.,_02,,00	_, .55,550	_,,	_, , _ 55	_,. , _,5_5	_, .55,00

### City of Madison: 2022 Capital Budget Capital Improvement Plan: GO Borrowing

#### Executive Budget

#### GO Borrowing by Agency

	2022	2023	2024	2025	2026	2027
CDA Redevelopment	6,700,000	250,000	250,000	250,000	250,000	262,500
Community Development Division	10,104,000	3,562,000	5,667,000	8,355,000	8,413,000	8,315,000
Economic Development Division	11,965,000	3,890,000	2,390,000	2,390,000	2,390,000	2,390,000
Engineering - Bicycle and Pedestrian	5,415,000	4,803,000	5,056,000	3,523,000	3,599,000	4,139,000
Engineering - Facilities Management	6,159,746	10,402,860	4,921,868	5,147,420	5,922,532	6,059,476
Engineering - Major Streets	40,372,000	30,810,400	22,534,000	21,639,000	44,417,000	30,932,000
Engineering - Other Projects	227,000	175,000	314,000	187,000	245,000	200,000
Finance	370,000	-	-	-	-	-
Fire Department	4,757,000	900,000	825,000	695,000	710,000	720,000
Fleet Service	12,355,000	10,235,000	10,585,000	10,750,000	12,120,000	13,420,000
Henry Vilas Zoo	-	75,000	75,000	75,000	75,000	75,000
Information Technology	5,770,000	4,305,000	4,210,000	4,045,000	3,565,000	3,825,000
Library	1,250,000	10,750,000	670,000	1,113,000	174,000	182,000
Mayor's Office	672,000	850,000	850,000	850,000	850,000	850,000
Metro Transit	2,124,000	12,056,000	2,169,000	4,126,000	2,858,000	2,866,000
Monona Terrace	1,400,000	2,260,000	1,450,500	360,000	735,000	260,000
Parks Division	4,760,000	9,374,000	6,392,000	7,077,500	6,223,000	6,875,000
Planning Division	150,000	160,000	160,000	160,000	160,000	168,000
Police Department	271,125	272,875	270,875	272,875	281,400	280,400
Stormwater Utility	4,462,500	1,765,000	2,562,500	2,057,500	1,167,500	3,395,000
Streets Division	950,000	1,645,000	1,343,000	1,242,000	3,000,000	42,958,000
Traffic Engineering	6,423,026	5,235,000	2,335,000	2,334,000	2,327,000	2,356,000
Transportation	16,139,965	4,000,000	<u>-</u>	<u>-</u>	<u>-</u>	
TOTAL	\$ 142,797,362	117,776,135 \$	75,030,743	5 76,649,295	\$ 99,482,432	\$ 130,528,376

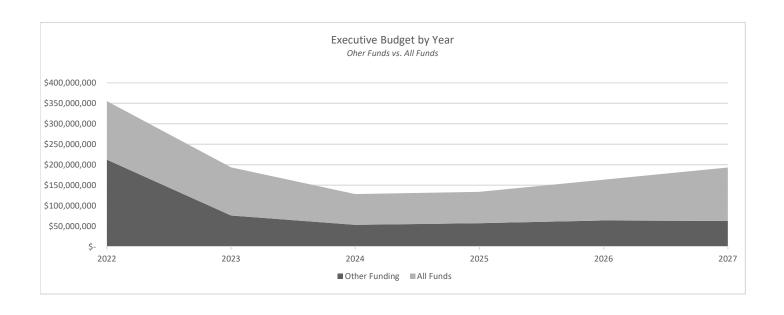


### Capital Improvement Plan: Other Funding

### Executive Budget

#### Other Funds by Agency

	2022	2023	2024	2025	2026	2027
CDA Redevelopment	3,800,000	-	-	-	-	-
Community Development Division	12,642,000	6,642,000	4,542,000	1,892,000	1,892,000	1,892,000
Economic Development Division	2,290,000	3,290,000	3,290,000	3,290,000	3,290,000	3,290,000
Engineering - Bicycle and Pedestrian	4,817,000	1,907,000	1,260,000	1,310,000	1,376,000	1,445,000
Engineering - Facilities Management	40,000	40,000	40,000	40,000	40,000	40,000
Engineering - Major Streets	25,166,000	19,963,600	16,049,000	15,992,000	17,424,000	16,739,000
Engineering - Other Projects	2,009,000	2,175,000	2,156,000	2,205,000	2,349,000	2,385,000
Finance	-	370,000	370,000	370,000	370,000	370,000
Fire Department	-	-	-	-	-	-
Fleet Service	-	2,200,000	2,200,000	2,300,000	2,300,000	2,400,000
Henry Vilas Zoo	75,000	-	-	-	-	-
Information Technology	100,000	-	-	-	-	-
Library	740,000	5,240,000	860,000	880,000	900,000	945,000
Mayor's Office	496,595	-	-	-	-	-
Metro Transit	13,522,500	-	-	10,560,000	10,560,000	10,560,000
Monona Terrace	-	1,045,000	330,000	705,000	750,000	620,000
Parking Utility	54,000	88,000	37,000	96,000	40,000	74,000
Parks Division	2,640,000	9,100,000	2,360,000	2,205,000	4,845,000	2,910,000
Planning Division	-	-	-	-	-	-
Police Department	-	-	-	-	-	-
Sewer Utility	4,442,000	7,360,000	3,176,000	2,813,000	3,013,000	2,783,000
Stormwater Utility	3,437,500	1,490,000	3,532,500	2,882,500	3,985,500	5,213,000
Streets Division	165,000	165,000	165,000	165,000	165,000	165,000
Traffic Engineering	910,000	910,000	910,000	910,000	910,000	915,000
Transportation	126,513,105	-	-	-	-	-
Water Utility	8,596,000	13,769,700	11,672,000	8,367,000	9,429,000	9,718,000
OTAL \$	212,455,700 \$	75,755,300 \$	52,949,500 \$	56,982,500 \$	63,638,500 \$	62,464,000

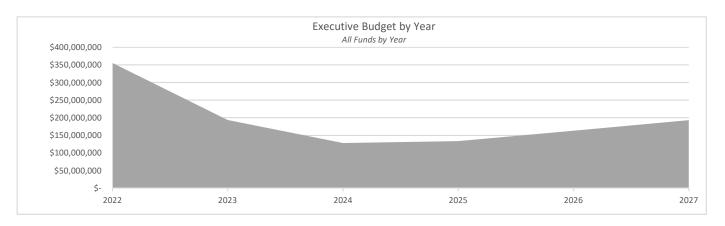


### City of Madison: 2022 Capital Budget Capital Improvement Plan: All Funds

### Executive Budget

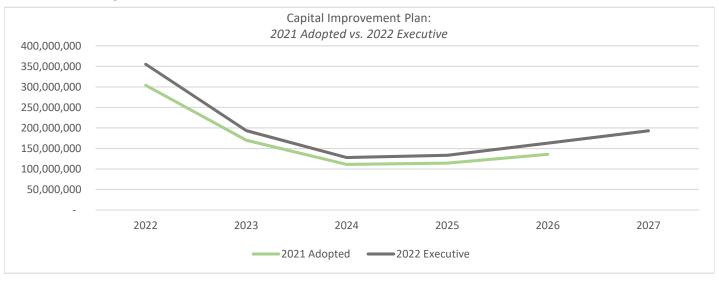
#### All Funds by Agency

	2022	2023	2024	2025	2026	2027
CDA Redevelopment	10,500,000	250,000	250,000	250,000	250,000	262,500
Community Development Division	22,746,000	10,204,000	10,209,000	10,247,000	10,305,000	10,207,000
<b>Economic Development Division</b>	14,255,000	7,180,000	5,680,000	5,680,000	5,680,000	5,680,000
Engineering - Bicycle and Pedestrian	10,232,000	6,710,000	6,316,000	4,833,000	4,975,000	5,584,000
Engineering - Facilities Management	6,199,746	10,442,860	4,961,868	5,187,420	5,962,532	6,099,476
Engineering - Major Streets	65,538,000	50,774,000	38,583,000	37,631,000	61,841,000	47,671,000
Engineering - Other Projects	2,236,000	2,350,000	2,470,000	2,392,000	2,594,000	2,585,000
Finance	370,000	370,000	370,000	370,000	370,000	370,000
Fire Department	4,757,000	900,000	825,000	695,000	710,000	720,000
Fleet Service	12,355,000	12,435,000	12,785,000	13,050,000	14,420,000	15,820,000
Henry Vilas Zoo	75,000	75,000	75,000	75,000	75,000	75,000
Information Technology	5,870,000	4,305,000	4,210,000	4,045,000	3,565,000	3,825,000
Library	1,990,000	15,990,000	1,530,000	1,993,000	1,074,000	1,127,000
Mayor's Office	1,168,595	850,000	850,000	850,000	850,000	850,000
Metro Transit	15,646,500	12,056,000	2,169,000	14,686,000	13,418,000	13,426,000
Monona Terrace	1,400,000	3,305,000	1,780,500	1,065,000	1,485,000	880,000
Parking Utility	54,000	88,000	37,000	96,000	40,000	74,000
Parks Division	7,400,000	18,474,000	8,752,000	9,282,500	11,068,000	9,785,000
Planning Division	150,000	160,000	160,000	160,000	160,000	168,000
Police Department	271,125	272,875	270,875	272,875	281,400	280,400
Sewer Utility	4,442,000	7,360,000	3,176,000	2,813,000	3,013,000	2,783,000
Stormwater Utility	7,900,000	3,255,000	6,095,000	4,940,000	5,153,000	8,608,000
Streets Division	1,115,000	1,810,000	1,508,000	1,407,000	3,165,000	43,123,000
Traffic Engineering	7,333,026	6,145,000	3,245,000	3,244,000	3,237,000	3,271,000
Transportation	142,653,070	4,000,000	-	-	-	-
Water Utility	8,596,000	13,769,700	11,672,000	8,367,000	9,429,000	9,718,000
TOTAL	\$ 355,253,062	\$ 193,531,435	\$ 127,980,243	\$ 133,631,795	\$ 163,120,932	\$ 192,992,376



#### Variances from 2021 CIP

#### Executive Budget



Phase	2022	2023	2024	2025	2026	2027
2021 Adopted	304,050,735	170,011,010	111,280,475	114,433,775	135,885,480	-
2022 Executive	355,253,062	193,531,435	127,980,243	133,631,795	163,120,932	192,992,376
Change	51,202,327	23,520,425	16,699,768	19,198,020	27,235,452	192,992,376

# Variance by Year

2022 Change	51,202,327
CDA Redevelopment	
Mosaic Ridge: Project budget increased in order to sell remaining lots by end of 2022	1,200,000
Village on Park Redevelopment: Project added to 2022	8,200,000
CDD	
Affordable Housing-Consumer Lending: Program budget increased	1,647,000
Affordable Housing-Development Projects: Program budget increased	1,000,000
Community Facilities Improvements: Program added to 2022	1,000,000
Hotels Converted to Housing: ARPA funded project added to 2022	2,500,000
Permanent Men's Shelter: Increased project funding	4,000,000
Salvation Army Darbo Site: ARPA funded project added to 2022	2,500,000
Youth-centered Housing: ARPA funded project added to 2022	2,000,000
EDD	
TID 46 Research Park: Project added	4,000,000
TID 49 Femrite Drive: TID created and project added	2,100,000
South Madison and State Streets: TIDs created and projects added	675,000
Engineering: Bicycle & Ped Projects	
Bikeways Program: Increased funding	300,000
Cannonball Path: Increased funding	1,047,000
Main Street Improvements: Increased funding	30,000
Old Middleton Path: Increased funding	2,000,000
Ped/Bike Enhancements: Consolidated into a new TE program, Safe Streets Madison	(243,000)
Safe Routes to School: Consolidated into a new TE program, Safe Streets Madison	(100,000)
Troy Drive Railroad Bridge: Project renamed, increased funding, and advanced to 2022	230,000
Engineering: Facilities	
Energy Improvements: Program budget increased	54,282
Fairchild Building Improvements: Funding increased	992,864
Horizon List Planning: Program budget decreased	(100,000)
Park Facility Improvements: Program budget increased	615,000
Sayle Street Facility Remodel: Project planning funding added	160,000
Streets Facility Improvements: Program budget increased	75,000

## Variances from 2021 CIP

Ехеси	ıtive	Bud	get

Executive Budget	
Sustainability Improvements: Program moved to Mayor's Office	(671,888)
Engineering: Major Streets	
Blair Street, S.: Funding increased	35,000
Blair/John Nolen Intersection: Funding increased	19,000
Bridge Repair: Funding increased	130,000
<ul> <li>Neighborhood Traffic Management &amp; Pedestrian Improvements: Consolidated into a new TE program, Safe Streets Madison</li> </ul>	(350,000)
Pavement Management: Program budget decreased	(2,813,000)
Pleasant View Road - Phase 1: Funding increased	1,000,000
Reconstruct Streets: Program budget decreased	(595,000)
University Avenue: Funding increased	2,083,000
Engineering: Other	
Aerial Photo/Orthophotos: Funding increased	60,000
Warning Sirens: Funding decreased	(60,000)
Fire	
Fire Station 6 Remodel: Project budget increased	1,100,000
Fleet	
Electric Heavy Trucks and Infrastructure: New program added	850,000
Fire & Rescue Equipment: Program budget increased	195,000
Fleet Equipment Replacement: Program budget increased	250,000
Information Technology	
<ul> <li>AV Systems, Camera Management System, and Digital Workplace: New programs added</li> </ul>	1,260,000
Network Operations and Infrastructure: Program budget increased	715,000
Library	
Central Library Improvements: Project deferred to 2023-2025	(100,000)
Mayor	
<ul> <li>Sustainability Improvements: Program moved from Engineering - Facilities Management; grant funding increased</li> </ul>	496,595
Metro & Transportation	
Transit Coaches - State funds added	13,522,500
Transit System Upgrades - Increased funding	2,000,000
E-W Bus Rapid Transit - Updated funding	(5,680,352)
Train Station Planning - Project added to CIP	120,000
Monona Terrace	
Building and Building Improvements: Program budget increased	890,000
Parks Dvision	
Athletic Field Improvements: Program budget decreased	(320,000)
Beach and Shoreline Improvements: Program budget decreased	(134,000)
Conservation Park Improvements: Program budget decreased	(30,000)
Elver Park Improvements: Planning budget advanced	300,000
James Madison Park Improvements: Planning budget delayed	(75,000)
Park Facility Improvements: Program budget increased	102,500
Park Land Improvements: Program budget decreased	(715,000)
Playground/Accessibility Improvements: Program budget decreased	(440,200)
Vilas Park Improvements: Planning funding added to 2022	200,000
Warner Park Community Center: Funding increased	250,000
Sewer	
Engineering Sycamore Cold Storage Structure: Project added	200,000
Lift Station Rehabilitation and Replacement: Funding increased	22,000
Sewer Backwater Valve Reimbursement: Funding increased	100,000
Sewer Impact Fee Districts: Funding Increased	1,200,000
Sewer Reconstruction: Program budget decreased	(31,000)
Utility Materials Handling Site: New project	50,000
Stormwater	
Citywide Flood Mitigation: Program budget decreased	(5,447,000)
Storm Sewer System Improvements: Program budget decreased	(15,000)
Stormwater Quality System Improvements: Program budget decreased	(605,000)
Street Cleaning Equipment - Streets: Program budget increased	2,010,000
Streets	
Streets Equipment: Program budget increased	160,000
Traffic Engineering	

## Variances from 2021 CIP

Executive Budget	
Field Equipment Replacement - Program added to CIP	275,000
John Nolen Drive Lighting - Increased funding	1,000,000
Twenty is Plenty - Project added to CIP	613,026
Water	24.000
<ul> <li>Atwood Ave: Standalone project added to support Engineering - Major Streets project</li> <li>Blair Street S: Standalone project added to support Engineering - Major Streets project</li> </ul>	24,000
<ul> <li>Blair Street, S.: Standalone project added to support Engineering - Major Streets project</li> <li>Blair/John Nolen Intersection: Standalone project added to support Engineering - Major Streets project</li> </ul>	24,000 24,000
Pleasant View Road - Phase 1: Standalone project added to support Engineering - Major Streets project	24,000
University Avenue: Project funding increased	1,339,000
Water Mains - New: Program budget decreased	(129,000)
Water Mains Replace Rehab Improve - Pavement Management: Program budget increased	456,000
Water Mains Replace Rehab Improve - Pipe Lining: Program budget decreased	(366,000)
Water Mains Replace Rehab Improve - Reconstruct Streets: Program budget increased	544,000
Water Utility Facility Improvements: Program budget decreased	(320,000)
Water Utility Vehicles & Equipment: Program budget increased	33,000
2023 Change	23,520,425
CDD	
Affordable Housing-Consumer Lending: Annual Funding Increased	932,000
Affordable Housing-Development Projects: Annual funding increased     EDD	500,000
South Madison TID: Program added to CIP	3,000,000
State Street TID: Program added to CIP	600,000
Engineering: Bicycle & Ped Projects	
Bikeways Program: Increased funding	300,000
Main Street Improvements: Increased funding	300,000
<ul> <li>Ped/Bike Enhancements: Consolidated into a new TE program, Safe Streets Madison</li> </ul>	(243,000)
Safe Routes to School: Consolidated into a new TE program, Safe Streets Madison	(100,000)
<ul> <li>Troy Drive Railroad Bridge: Project renamed, increased funding, and construction advanced to 2023</li> </ul>	1,275,000
Engineering: Facilities	202.000
CCB Office Remodels: Remodel projects collapsed into one project, funding increased  CCB Lynna and the Boson of the deat decreased.	300,000
CCB Improvements: Program budget decreased     Fnergy Improvements: Program budget decreased	(1,761,000)
<ul> <li>Energy Improvements: Program budget decreased</li> <li>Fairchild Building Improvements: Funding increased</li> </ul>	(20,920) 543,245
Horizon List Planning: Program budget decreased	(100,000)
Park Facility Improvements: Program budget increased	117,500
Sayle Street Facility Remodel: Construction budget moved to Horizon List	(1,445,000)
Streets Facility Improvements: Program budget increased	75,000
Sustainability Improvements: Program moved to Mayor's Office	(850,000)
Engineering: Major Streets	
Atwood Avenue: Project added from Horizon List	5,953,000
Blair/John Nolen Intersection: Funding increased	19,000
Neighborhood Traffic Management & Pedestrian Improvements: Consolidated into a new TE program, Safe Streets Madison	(350,000)
Outer Capitol Loop Southeast: Funding increased	43,000
Pavement Management: Program budget decreased	987,000
Pleasant View Road - Phase 1: Funding increased	1,145,000
Reconstruct Streets: Program budget increased	2,621,000
Engineering: Other	45.000
Waste Oil Collection Sites: Funding increased  Fig. 2	15,000
Fire  Fire Station Equipment: Program funding decreased	(300,000)
Fleet	(300,000)
Electric Heavy Trucks and Infrastructure: New program added	80,000
Fleet Equipment Replacement: Program budget increased	350,000
Information Technology	230,000
AV Systems and Digital Workplace: New programs added	450,000
Network Operations and Infrastructure: Program budget increased	650,000
Library	, -
Central Library Improvements: Project deferred to 2023-2025	(800,000)

• Sustainability Improvements: Program moved to Mayor's Office

#### Variances from 2021 CIP

Variances from 2021 CIP	
Executive Budget	
Metro & Transportation	2 222 222
Transit System Upgrades - Increased funding  North-South Bus Rapid Transit - Project added to CIP	2,000,000
North-South Bus Rapid Transit - Project added to CIP  Parks Dvision	4,000,000
Athletic Field Improvements: Program budget decreased	(20,000)
Beach and Shoreline Improvements: Program budget decreased	(50,000)
Conservation Park Improvements: Program budget decreased	(35,000)
Dog Park Improvements: Program budget decreased	(38,000)
Elver Park Improvements: Construction budget delayed	(380,000)
McPike Park: Project delayed to 2025	(30,000)
Park Facility Improvements: Program budget increased	1,433,900
Park Land Improvements: Program budget increased	(315,000)
Playground/Accessibility Improvements: Program budget increased	65,000
Vilas Park Improvements: Construction funding removed	1,375,000
Sewer	(224, 222)
Lift Station Rehabilitation and Replacement: Funding decreased  Course Realization Relabilitation and Replacement: Funding in proceed.	(381,000)
Sewer Backwater Valve Reimbursement: Funding increased     Sewer Impact Fee Districts: Funding increased	40,000
<ul> <li>Sewer Impact Fee Districts: Funding increased</li> <li>Sewer Reconstruction: Program budget increased</li> </ul>	300,000 97,000
Utility Materials Handling Site: New project	3,000,000
Stormwater	3,000,000
Citywide Flood Mitigation: Program budget decreased	(1,488,000)
Storm Sewer System Improvements: Program budget decreased	(30,000)
Stormwater Quality System Improvements: Program budget decreased	(565,000)
Streets	
Streets Equipment: Program budget increased	160,000
Water	
Atwood Ave: Standalone project added to support Engineering - Major Streets project	1,922,000
Outer Capitol Loop Southeast: Standalone project added to support Engineering - Major Streets project	27,000
Park Street, South (Olin to RR): Planning funded added to 2023	25,000
Pleasant View Road - Phase 1: Standalone project added to support Engineering - Major Streets project	805,000
Water Mains - New: Program budget decreased	(136,000)
Water Mains Replace Rehab Improve - Pavement Management: Program budget decreased  Water Mains Replace Rehab Improve - River Indiana Program budget decreased	(805,000)
Water Mains Replace Rehab Improve - Pipe Lining: Program budget decreased      Water Mains Replace Rehab Improve - Reconstruct Streets: Program budget decreased	(211,000) (248,000)
<ul> <li>Water Mains Replace Rehab Improve - Reconstruct Streets: Program budget decreased</li> <li>Water Utility Facility Improvements: Program budget decreased</li> </ul>	(307,300)
Water Utility Vehicles & Equipment: Program budget decreased     Water Utility Vehicles & Equipment: Program budget increased	15,000
2024 Change	16,699,768
CDD	10,093,708
Affordable Housing-Consumer Lending: Annual funding increased	732,000
Affordable Housing-Development Projects: Annual funding increased	500,000
EDD	,
Small Business Equity & Recovery: Program extended through 2027	500,000
South Madison TID: Program added to CIP	3,000,000
State Street TID: Program added to CIP	600,000
Engineering: Bicycle & Ped Projects	
Autumn Ridge Path: Project added from Horizon List	1,680,000
Bikeways Program: Increased funding	300,000
Main Street Improvements: Advanced project	(200,000)
Ped/Bike Enhancements: Consolidated into a new TE program, Safe Streets Madison	(243,000)
Safe Routes to School: Consolidated into a new TE program, Safe Streets Madison	(100,000)
Troy Drive Railroad Bridge: Project renamed and construction advanced to 2023	(1,500,000)
Engineering: Facilities	
Energy Improvements: Program budget increased  Allering List Planning Program budget decreased  Therefore Planning Program budget Planning Program	74,768
Horizon List Planning: Program budget decreased  Paul Capilla de grande Decrease had a capacit  Paul Capilla de gr	(100,000)
Park Facility Improvements: Program budget decreased     Streets Facility Improvements: Program budget increased	(250,000)
Streets Facility Improvements: Program budget increased	75,000

(850,000)

### Variances from 2021 CIP

Exe	cut	tive	Виа	laet

<ul> <li>Engineering: Major Streets</li> <li>Neighborhood Traffic Management &amp; Pedestrian Improvements: Consolidated into a new TE program, Safe Streets Madison</li> </ul>	(350,000)
Outer Capitol Loop Southeast: Funding increased	43,000
Pavement Management: Program budget increased	500,000
Reconstruct Streets: Program budget increased	1,973,000
Wilson Street (MLK to King)	(86,000)
Engineering: Other	(00,000)
Aerial Photo/ Orthophotos: Program budget increased	10,000
Warning Sirens: Program budget increased	80,000
Fire	•
Fire Station Equipment: Program funding decreased	(150,000)
Fleet	, , ,
Electric Heavy Trucks and Infrastructure: New program added	800,000
Fire & Rescue Equipment: Program budget increased	340,000
Fleet Equipment Replacement: Program budget increased	290,000
Information Technology	
AV Systems and Digital Workplace: New programs added	450,000
Network Operations and Infrastructure: Program budget increased	885,000
Library	
10 Plus Year Flooring Replacement: Project funding decreased	(65,000)
Central Library Improvements: Project deferred to 2023-2025	400,000
Library Collection: Program funding increased for Reindahl Imagination Center	120,000
Metro & Transportation	
Transit System Upgrades - Increased funding	2,000,000
Parks Dvision	
Athletic Field Improvements: Program budget decreased	(850,000)
Beach and Shoreline Improvements: Program budget decreased	(560,000)
Conservation Park Improvements: Program budget increased	35,000
Emerald Ash Borer Mitigation: Program budget increased	100,000
James Madison Park Improvements: Construction delayed to 2027	(300,000)
Lake Monona Waterfront Improvement: Law Park Improvements project renamed	150,000
Law Park Improvements: Project renamed to Lake Monona Waterfront Improvement	(150,000)
Park Facility Improvements: Program budget increased	69,500
Park Land Improvements: Program budget increased	1,247,500
Playground/Accessibility Improvements: Program budget decreased	(390,000)
Sewer	
Sewer Backwater Valve Reimbursement: Funding increased	40,000
Sewer Impact Fee Districts: Funding decreased	(1,000,000)
Sewer Reconstruction: Program budget decreased	(225,000)
Utility Materials Handling Site: New project added	300,000
Stormwater	
Citywide Flood Mitigation: Program budget increased	2,190,000
Storm Sewer System Improvements: Program budget increased	23,000
Stormwater Quality System Improvements: Program budget increased	1,890,000
Streets	
Streets Equipment: Program budget increased	150,000
Streets Yard Improvements: Program budget decreased	(50,000)
Traffic Engineering	
Field Equipment Replacement - Program added to CIP	50,000
Water	
Unit Well #8 Reconstruction: Project funding delayed to 2027	(88,000)
Water Mains - New: Program budget decreased	(695,000)
Water Mains Replace Rehab Improve - Pavement Management: Program budget increased	67,000
Water Mains Replace Rehab Improve - Reconstruct Streets: Program budget increased	654,000
Water Utility Facility Improvements: Program budget increased	56,000
Water Utility Vehicles & Equipment: Program budget increased	3,000
water of mity vernotes a Equipment 110gram badget mereased	· ·

### Variances from 2021 CIP

### Executive Budget

2025 Change	19,198,020
CDD	
Affordable Housing-Consumer Lending: Annual funding increased	732,000
Affordable Housing-Development Projects: Annual funding increased	500,000
EDD	
Small Business Equity & Recovery: Program extended through 2027	500,000
South Madison TID: Program added to CIP	3,000,000
State Street TID: Program added to CIP	600,000
Engineering: Bicycle & Ped Projects	
Bikeways Program: Increased funding	275,000
Hermina Street - Starkweather Creek Ped Bike Bridge: New project added	50,000
<ul> <li>Ped/Bike Enhancements: Consolidated into a new TE program, Safe Streets Madison</li> </ul>	(253,000)
<ul> <li>Safe Routes to School: Consolidated into a new TE program, Safe Streets Madison</li> </ul>	(100,000)
Engineering: Facilities	
Energy Improvements: Program budget decreased	(104,480)
Horizon List Planning: Program budget decreased	(100,000)
Park Facility Improvements: Program budget increased	72,000
Streets Facility Improvements: Program budget increased	75,000
Sustainability Improvements: Program moved to Mayor's Office	(850,000)
Engineering: Major Streets	
Mineral Point Road: New project added	280,000
<ul> <li>Neighborhood Traffic Management &amp; Pedestrian Improvements: Consolidated into a new TE program, Safe Streets Madison</li> </ul>	(364,000)
Pavement Management: Program budget increased	432,000
Reconstruct Streets: Program budget increased	1,301,000
Wilson Street (MLK to King)	(86,000)
Fleet	
Electric Heavy Trucks and Infrastructure: New program added	1,650,000
Fire & Rescue Equipment: Program budget increased	150,000
Fleet Equipment Replacement: Program budget increased	500,000
Information Technology	
AV Systems and Digital Workplace: New programs added	450,000
Network Operations and Infrastructure: Program budget increased	540,000
Library	
Central Library Improvements: Project deferred to 2023-2025	500,000
<ul> <li>Library Collection: Program funding increased for Reindahl Imagination Center</li> </ul>	120,000
Metro & Transportation	
Transit Coaches - Increased funding	4,758,000
Transit System Upgrades - Increased funding	1,000,000
Parks Dvision	
Athletic Field Improvements: Program budget decreased	(430,000)
Beach and Shoreline Improvements: Program budget increased	575,000
Conservation Park Improvements: Program budget decreased	(400,000)
Dog Park Improvements: Program budget decreased	(50,000)
Elver Park Improvements: Construction budget delayed	(990,000)
<ul> <li>Lake Monona Waterfront Improvement: Law Park Improvements project renamed</li> </ul>	350,000
<ul> <li>Law Park Improvements: Project renamed to Lake Monona Waterfront Improvements</li> </ul>	(350,000)
McPike Park (Central Park): Planning budget delayed to 2025	30,000
Park Facility Improvements: Program budget decreased	(1,390,000)
Park Land Improvements: Program budget increased	1,664,500
Playground/Accessibility Improvements: Program budget decreased	(173,000)
Sewer	
Lift Station Rehabilitation and Replacement: Program budget decreased	(1,000)
Sewer Backwater Valve Reimbursement: Program budget increased	40,000
Sewer Reconstruction: Program budget decreased	(215,000)
Stormwater	
Citywide Flood Mitigation: Program budget decreased	(140,000)
Storm Sewer System Improvements: Program budget decreased	(8,000)
Stormwater Quality System Improvements: Program budget increased	3,135,000
Streets	

Electric Heavy Trucks and Infrastructure: New program added

• Fleet Equipment Replacement: Program budget increased

AV Systems and Digital Workplace: New programs added

Information Technology

#### Variances from 2021 CIP

2026 Change

Executive Budget	
Streets Equipment: Program budget decreased	(3,000)
Streets Yard Improvements: Program budget decreased	(60,000)
Traffic Engineering	
Field Equipment Replacement - Program added to CIP	25,000
Water	
Unit Well #8 Reconstruction: Project funding delayed to 2027	(1,690,000)
Water Mains - New: Program budget decreased	(70,000)
Water Mains Replace Rehab Improve - Pavement Management: Program budget increased	1,015,000
Water Mains Replace Rehab Improve - Pipe Lining: Program funding increased	95,000
Water Mains Replace Rehab Improve - Reconstruct Streets: Program budget increased	503,000
Water Utility Facility Improvements: Program budget decreased	(328,000)
Water Utility Vehicles & Equipment: Program budget increased	15,000

27,235,452

1,650,000

350,000

450,000

CDD	
Affordable Housing-Consumer Lending: Annual funding increased	732,000
Affordable Housing-Development Projects: Annual funding increased	500,000
EDD	
Small Business Equity & Recovery: Program extended through 2027	500,000
South Madison TID: Program added to CIP	3,000,000
State Street TID: Program added to CIP	600,000
Engineering: Bicycle & Ped Projects	
Bikeways Program: Increased funding	236,000
Ped/Bike Enhancements: Consolidated into a new TE program, Safe Streets Madison	(266,000)
Safe Routes to School: Consolidated into a new TE program, Safe Streets Madison	(109,000)
Engineering: Facilities	
Energy Improvements: Program budget decreased	(90,548)
Horizon List Planning: Program budget decreased	(100,000)
Park Facility Improvements: Program budget decreased	(250,000)
Streets Facility Improvements: Program budget increased	75,000
Sustainability Improvements: Program moved to Mayor's Office	(850,000)
Engineering: Major Streets	
John Nolen Drive: Project budget increased	10,232,000
Neighborhood Traffic Management & Pedestrian Improvements: Consolidated into a new TE program, Safe Streets Madison	(382,000)
Park Street, South (Olin To RR): Project budget moved to 2026	11,000
Pavement Management: Program budget increased	444,000
Reconstruct Streets: Program budget increased	471,000
Engineering: Other	
Aerial Photo/ Orthophotos: Program budget increased	50,000
Warning Sirens: Program budget decreased	(60,000)

Network Operations and Infrastructure: Program budget increased	540,000
Library	
<ul> <li>Library Collection: Program funding increased for Reindahl Imagination Center</li> </ul>	120,000
Metro & Transportation	
Transit Coaches - Increased funding	4,336,000
Parks Dvision	
Athletic Field Improvements: Program budget increased	175,000
Beach and Shoreline Improvements: Program budget decreased	(120,000)
Elver Park Improvements: Construction budget delayed to 2026	430,000
<ul> <li>James Madison Park Improvements: Planning budget delayed to 2026</li> </ul>	75,000
<ul> <li>Lake Monona Waterfront Improvement: Construction funding added</li> </ul>	2,500,000
<ul> <li>McPike Park (Central Park): Construction funding delayed</li> </ul>	(470,000)
Park Facility Improvements: Program budget decreased	(170,000)
Park Land Improvements: Program budget decreased	(2,083,000)

### City of Madison: 2022 Capital Budget Variances from 2021 CIP

Executive Budget	
Playground/Accessibility Improvements: Program budget decreased	(116,000)
Sewer	250,000
Lift Station Rehabilitation and Replacement: Program budget increased	360,000
Sewer Backwater Valve Reimbursement: Program budget increased	40,000
Stormwater	
Citywide Flood Mitigation: Program budget increased	1,120,000
Storm Sewer System Improvements: Program budget increased	12,000
Stormwater Quality System Improvements: Program budget increased	2,315,000
Streets	
Streets Equipment: Program budget increased	90,000
Streets Yard Improvements: Program budget decreased	(75,000)
Water	
Unit Well #8 Reconstruction: Project funding delayed to 2027	(514,000)
Water Mains - New: Program budget increased	43,000
<ul> <li>Water Mains Replace Rehab Improve - Pavement Management: Program budget increased</li> </ul>	278,000
Water Mains Replace Rehab Improve - Pipe Lining: Program funding increased	39,000
<ul> <li>Water Mains Replace Rehab Improve - Reconstruct Streets: Program budget decreased</li> </ul>	(360,000)
Water Utility Facility Improvements: Program budget decreased	(322,000)
Water Utility Vehicles & Equipment: Program budget increased	3,000
2027 Change	192,992,376
EDD	
Small Business Equity & Recovery: Program extended through 2027	500,000
South Madison TID: Program added to CIP	3,000,000
State Street TID: Program added to CIP	600,000
Engineering: Bicycle & Ped Projects	
Hermina Street - Starkweather Creek Ped Bike Bridge: New project added	360,000
Engineering: Major Streets	
John Nolen Drive: Project funding added to 2027	2,388,000
Mineral Point Road: Project funding added to 2027	5,150,000
Park Street, South (Olin To RR): Project budget moved to 2026	11,000
Pavement Management: Program budget increased	444,000
Reconstruct Streets: Program budget increased	471,000
Information Technology	,
AV Systems and Digital Workplace: New programs added	450,000
Parks Dvision	,
Elver Park Improvements: Project budget added to 2027	370,000
James Madison Park Improvements: Project budget added to 2027	300,000
Warner Park Community Center: Project budget added to 2027	80,000
Streets	00,000
Far West Facility: Construction funding added to CIP	41,500,000
Water	41,500,000
	2 202 000
Unit Well #8 Reconstruction: Project funding delayed to 2027	2,292,000